Latency Patterns in Infiniband

Alex Mordkovich



Motivation RAMCloud ping-pong Simple ping-pong client/server Detour: Infiniband architecture Effect of Infiniband parameters Impact on RAMCloud

Motivation

While profiling RAMCloud's RPC performance, observed alternating WRITE latencies in ClusterPerf test.

Stripped away RPC layer in RAMCloud and other variables to arrive at bare-bones transport-level "ping-pong".

RAMCloud ping-pong

I client, I master, 0 backups, log cleaner disabled

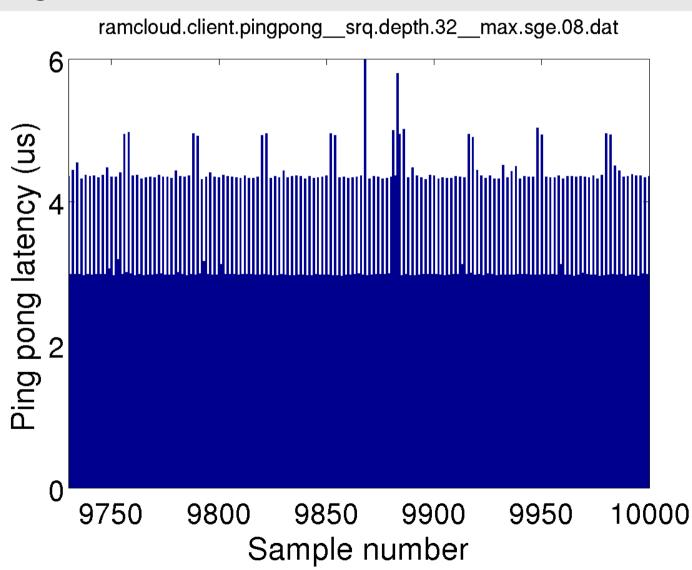
Intercept client/master communication at Infiniband transport layer.

Bypassing RPC layer, ping-pong 10,000 128-byte messages between client and master.

Ping-pong'ing is single-threaded (no workers; everything done in polling thread).

RAMCloud ping-pong: Client

Default configuration



RAMCloud ping-pong: Client

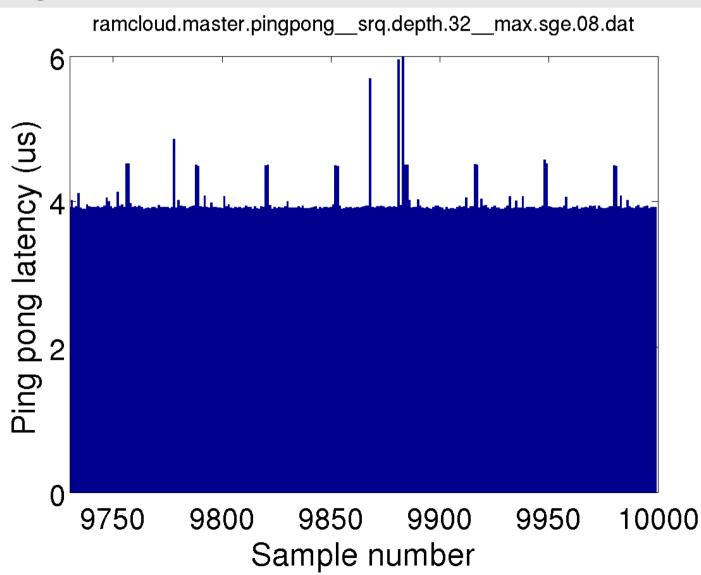
Notable features:

Base latency just under 3.0us Every other round-trip is 4.4us There is a 32-round-trip cycle Samples #30 and #32 are just under 5.0us

Noticeable degree of random noise

RAMCloud ping-pong: Master

Default configuration



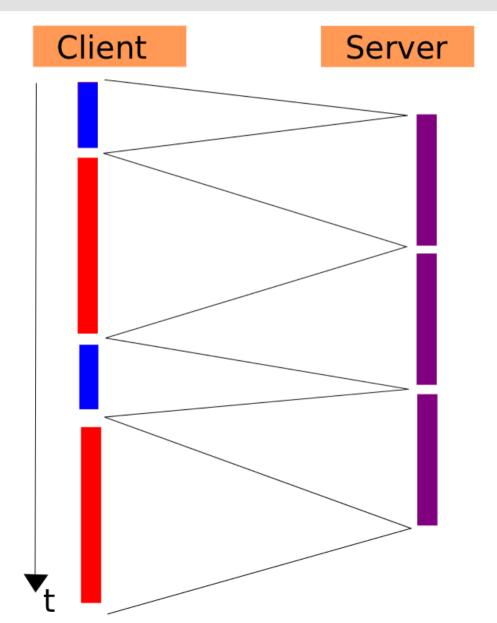
RAMCloud ping-pong: Master

Notable features:

Base latency about 3.9us No obvious alternation There is a 32-round-trip cycle Samples #31 and #32 are 4.5us

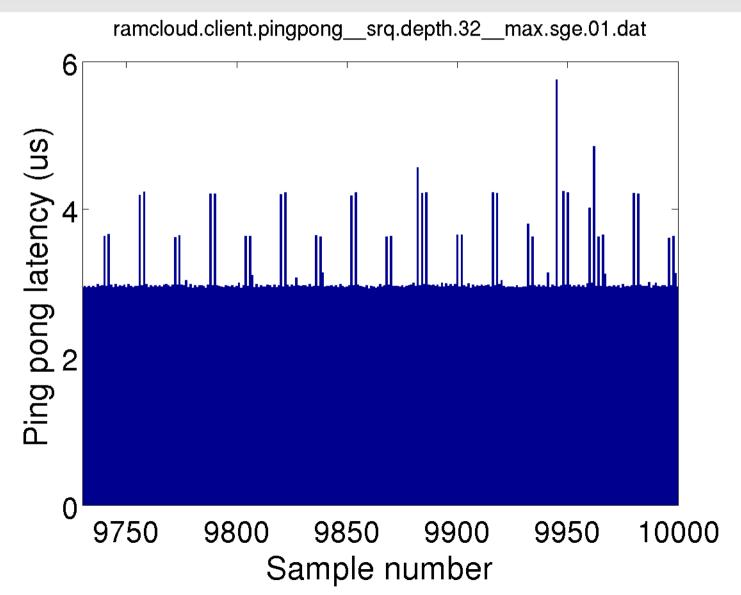
Noticeable degree of random noise

Results on RAMCloud: Reconciling perspectives



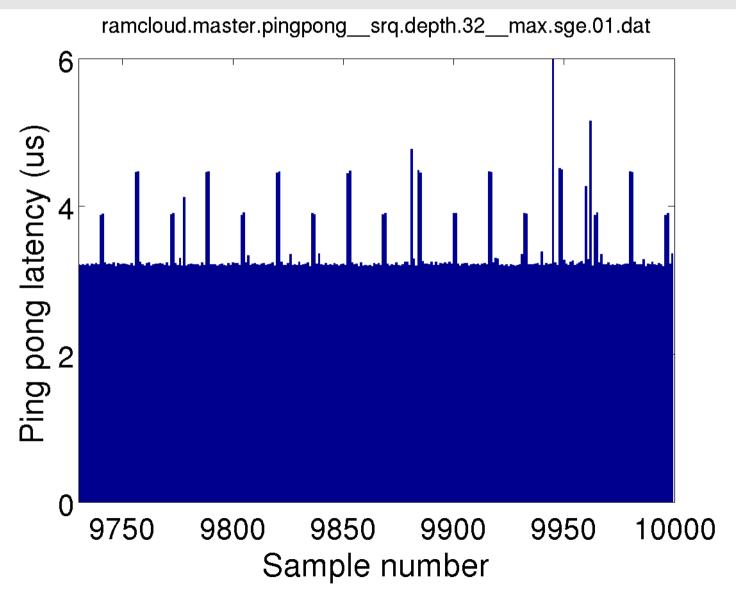
RAMCloud ping-pong: Client

New configuration



RAMCloud ping-pong: Master

New configuration



Simple ping-pong client/server

Simple client (single-threaded):

Send 128-byte message to server Wait for a response from server

Repeat 10,000 times

Simple server (single-threaded): Wait for message from client

Send 128-byte response to client

Repeat

Infiniband Architecture

Each endpoint has a queue pair consisting of

- Send queue
- Receive queue

Each endpoint also has a *completion queue* for notification of completed work requests.

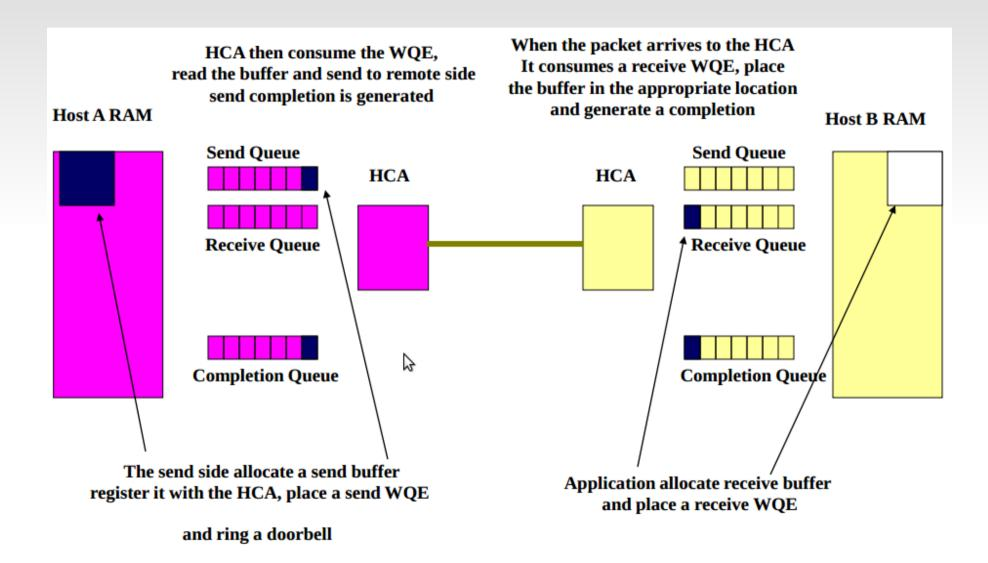
Infiniband Architecture

To send a message, post a send work request on the send queue.

To receive a message, post a receive work request on the receive queue.

When a send or a receive request completes, a notification is posted on the host's *completion queue*.

Sending and Receiving



[Diagram courtesy of http://www.hpcadvisorycouncil.com/events/switzerland_workshop/pdf/Presentations/Day%201/9_InfiniBand%20Arch.pdf]

The Shared Receive Queue

Multiple queue pairs on a given host can share a shared receive queue.

The SRQ is used instead of the receive queue in the queue pair.

To send, each QP's own send queue is still used.

Simple ping-pong setup

Simple client and server set up queue pairs using the RDMA Connection Manager library (librdmacm).

Client's and server's receive queues pre-populated with some number of receive work requests (N).

When message is received, corresponding buffer is returned to the tail of the receive queue.

Message reception cycles through N receive buffers.

Effect of Infiniband parameters

Settings tested in simple ping-pong:

- Receive queue depth (N)
- Using the SRQ versus the default receive queue in QP
- Granularity of receive buffer registration
- Maximum number of SGE in an SRQ request

N = I

Using receive queue in QP

- Two clear modes: 17us and 12.5us
- No obvious pattern between the two modes

Using SRQ

- Almost all round trips take 5.4us
- Some noise, but no obvious pattern

N = 16

Using receive queue in QP

- Every 14th, 15th, and 16th round-trip is about 7.2us
- Remaining round-trips in the cycle are 3.15us.

Using SRQ

- Every 15th and 16th round-trip is 4.4us
- Remaining round-trips in the cycle are about 3.17us.

N = 32

Using receive queue in QP

- Every 30th, 31st, and 32nd round-trip is about 7.4us
- Remaining round-trips in the cycle are 3.15us.

Using SRQ (RAMCloud configuration)

- Every 31st and 32nd round-trip is 4.4us
- Every 15th and 16th round-trip is 3.85us
- Remaining round-trips in the cycle are about 3.15us.

N = 10,000 (receive queues fully pre-populated)

Using receive queue in QP

- Every 31st and 32nd round-trip is 3.8us
- Every 127th and 128 thround-trip is 4.5us
- Every 255th and 256th round-trip is 5.5us.
- Remaining round-trips in the cycle are about 3.15us.

Using SRQ

- Every 15th and 16th round-trip is 3.8us.
- Every 127th and 128th round-trip is 4.5us.
- Remaining round-trips in the cycle are about 3.15us

Granularity of buffer registration

Receive (and transmit) buffers must be registered with HCA.

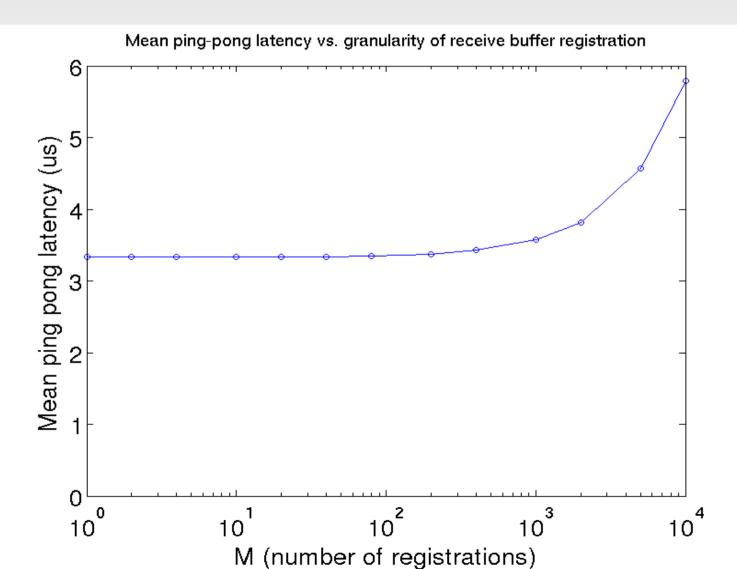
If we want N receive buffers of fixed size, we can:

- Register I contiguous chunk of memory and split it into N individual buffers.
- Register 2 contiguous chunks of memory and split each into N/2 individual buffers.
- •
- Register M contiguous chunks of memory and split each into N/M individual buffers.

Previous results use M=1 (as does RAMCloud).

Granularity of buffer registration

N = 10,000, Using SRQ



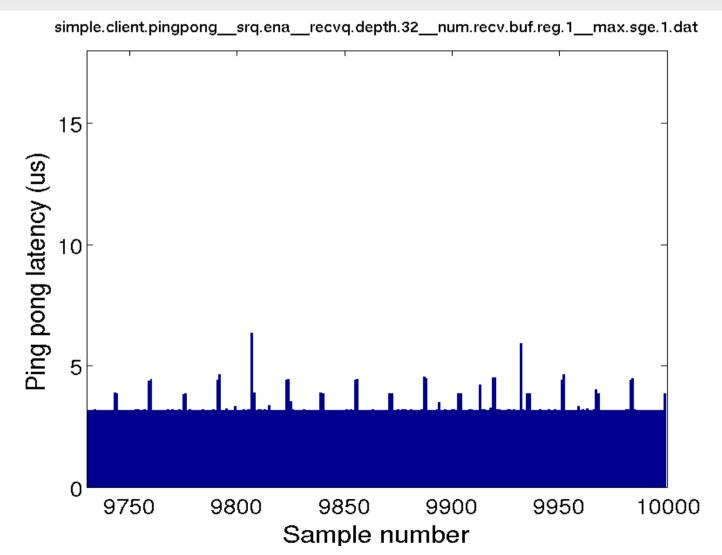
A receive work request can specify multiple scatter/gather entries.

When an SRQ is created, the *maximum* number of SGE entries per (future) request is specified.

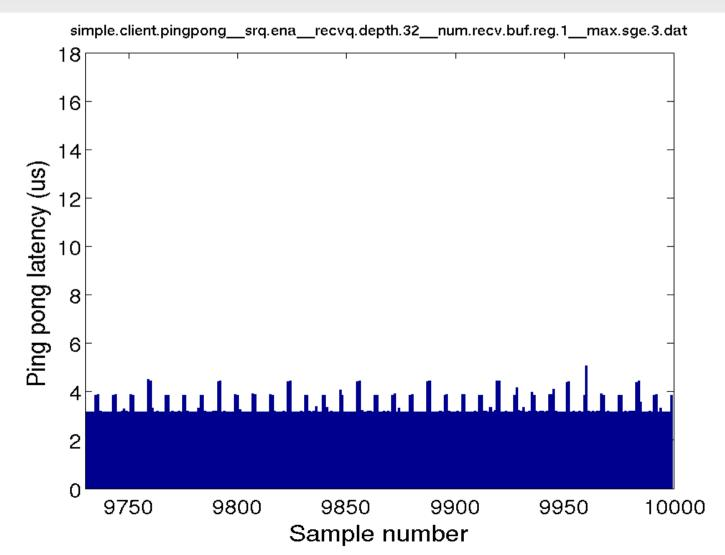
Both RAMCloud and simple program only actually use one SGE per receive request.

Previous results use value max_sge = I

N = 32, M = I, using SRQ max_sge = I



N = 32, M = 1, using SRQ max_sge = 2 thru 3

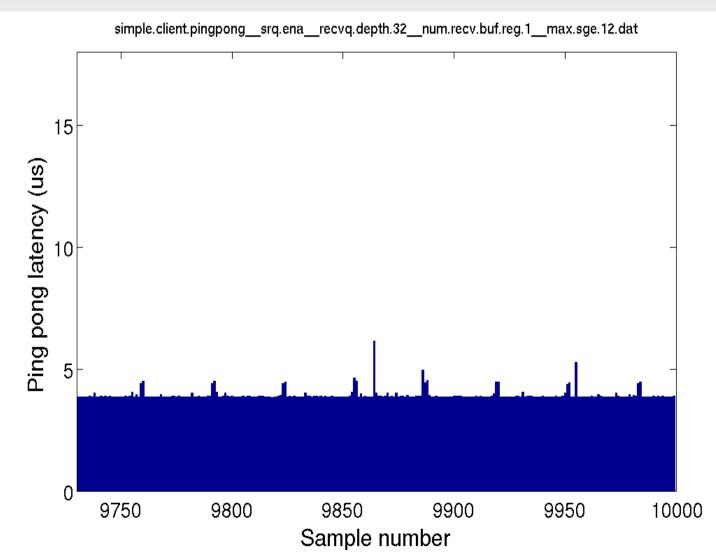


 $max_sge = 4 thru 7$

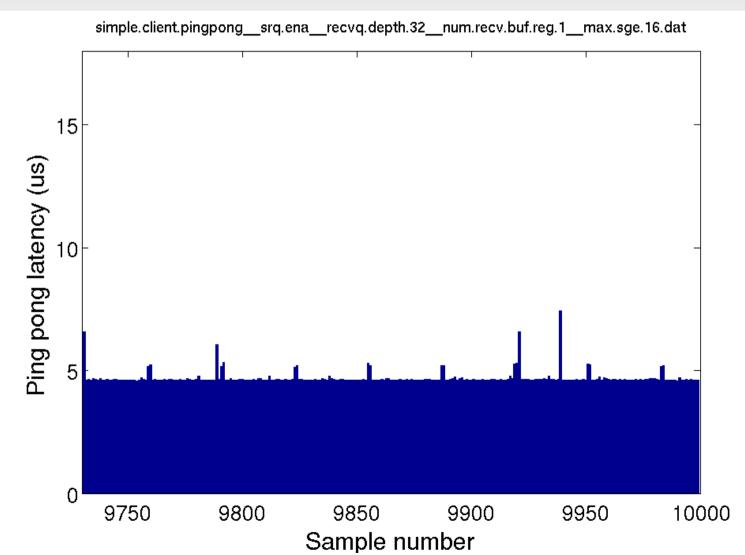
N = 32, M = I, using SRQ

simple.client.pingpong srq.ena recvq.depth.32 num.recv.buf.reg.1 max.sge.6.dat 15 Ping pong latency (us) 10 5 անվանականությու ատանատանությո 0 9750 9800 9850 9900 9950 10000 Sample number

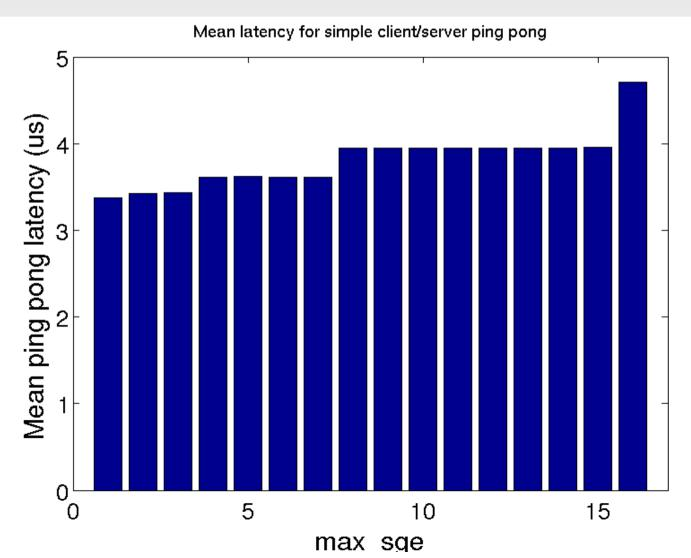
N = 32, M = 1, using SRQ max_sge = 8 thru 15



N = 32, M = I, using SRQ max_sge = 16



N = 32, M = I, using SRQ



Returning receive buffers to SRQ

Individually or in bulk

- Return the receive buffer to SRQ as soon as a message is received, or
- Return all N receive buffers to SRQ when the queue is empty.

Returning in bulk has adverse effect on Nth roundtrip.

Returning individually is cheap and has minimal impact on latency.

Returning receive buffers to SRQ

Before or after sending the response

- Return receive buffer to SRQ, then send response.
- Send the response, then return the receive buffer to SRQ.

Returning receive buffer *after* sending response slightly improves latency, but increases variance.

Timing

Tested whether latency patterns are time-dependent

Spin client CPU for about 20us between receiving a response and sending the next message.

No effect on round-trip latency patterns.

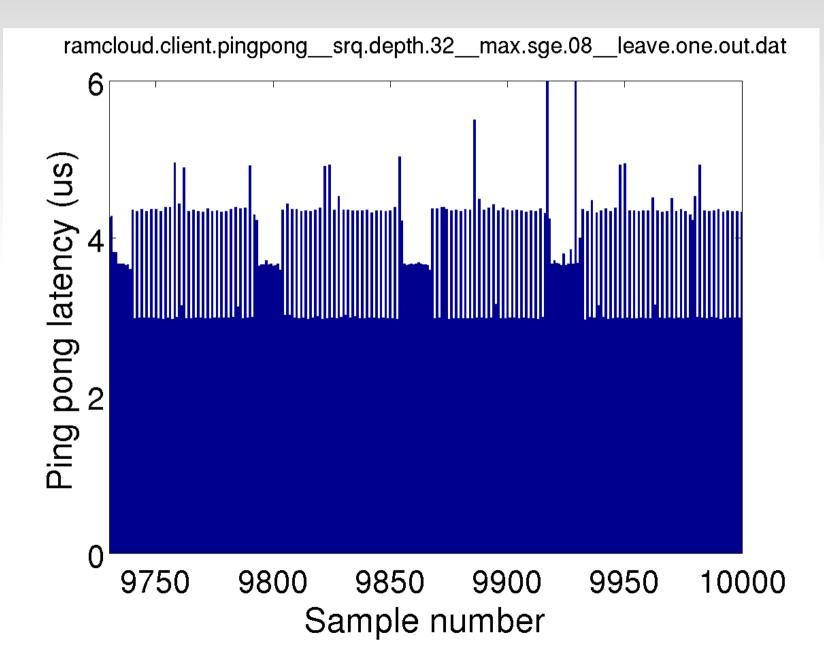


While running test on RAMCloud, accidentally forgot to return a receive buffer to the SRQ.

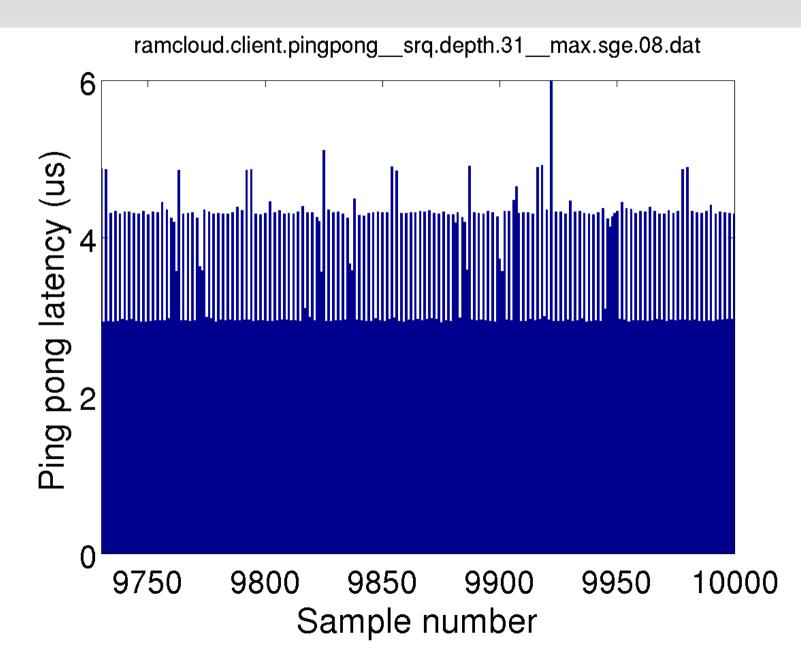
RAMCloud ping-pong test thus had 31, rather than 32, receive buffers to work with.

Surprising results...









Impact on RAMCloud

ClusterPerf basic test (0 replicas)*

	max_sge = 8		max_sge = 1	
	=====	======	======	
basic.read100	5.6	us	5.0	us
basic.readBw100	16.9	MB/s	19.1	MB/s
basic.read1K	7.2	us	6.7	us
basic.readBw1K	132.2	MB/s	142.9	MB/s
basic.read10K	10.4	us	9.9	us
basic.readBw10K	918.0	MB/s	963.4	MB/s
basic.read100K	46.5	us	46.1	us
basic.readBw100K	2.0	GB/s	2.0	GB/s
basic.read1M	430.2	us	430.2	us
basic.readBw1M	2.2	GB/s	2.2	GB/s
basic.write100	6.5	us	5.8	us
basic.writeBw100	14.7	MB/s	16.4	MB/s
basic.write1K	8.6	us	7.9	us
basic.writeBw1K	111.5	MB/s	120.2	MB/s
basic.write10K	15.1	us	14.6	us
basic.writeBw10K	630.0	MB/s	654.7	MB/s
basic.write100K	98.2	us	97.5	us
basic.writeBw100K	970.8	MB/s	978.2	MB/s
basic.write1M	987.8	us	981.9	us
basic.writeBw1M	965.5	MB/s	971.2	MB/s

* For more accurate results, modified ClusterPerf to run 1000 iterations of each test rather than run each test for a fixed amount of time.

Impact on RAMCloud

ClusterPerf basic test (3 replicas)*

	max_sge = 8		max_sge = 1	
	=====		======	
basic.read100	5.5		4.9	us
basic.readBw100	17.4	MB/s	19.4	MB/s
basic.read1K	7.1	us	6.6	us
basic.readBw1K	133.5	MB/s	145.3	MB/s
basic.read10K	10.4	us	9.9	us
basic.readBw10K	920.3	MB/s	967.8	MB/s
basic.read100K	46.7	us	46.2	us
basic.readBw100K	2.0	GB/s	2.0	GB/s
basic.read1M	429.8	us	439.8	us
basic.readBw1M	2.2	GB/s	2.1	GB/s
basic.write100	14.9	us	14.0	us
basic.writeBw100	6.4	MB/s	6.8	MB/s
basic.write1K	18.9	us	17.9	us
basic.writeBw1K	50.6	MB/s	53.3	MB/s
basic.write10K	37.4	us	36.9	us
basic.writeBw10K	254.8	MB/s	258.3	MB/s
basic.write100K	244.2	us	244.2	us
basic.writeBw100K	390.6	MB/s	390.5	MB/s
basic.write1M	2.4	ms	2.3	ms
basic.writeBw1M	404.9	MB/s	409.7	MB/s

* For more accurate results, modified ClusterPerf to run 1000 iterations of each test rather than run each test for a fixed amount of time.

